INFICON

APPLICATION NOTE

Rapid Analysis of Syngas using Micro GC Fusion®

OVERVIEW

This application note describes the advantages of using the *FAST Enabled* Micro GC Fusion Gas Analyzer to rapidly analyze typical synthesis gas (syngas) components to optimize the process of generating high quality syngas.

INTRODUCTION

In 2012, the World Bank estimated that 140 of the 3370 billion cubic meters (bcm) of natural gas produced worldwide was flared. Flaring burns surplus gas and is detrimental to the environment - contributing over 350 million tons of CO_2 in annual emissions¹.

An alternative to flaring is to convert the associated natural gas into syngas, which is an intermediate gas used to produce synthetic liquid fuel. Converting syngas to liquid chemicals through the Fischer-Tropsch (FT) process presents an economical and greener alternative to flaring².

Coal gasification through pyrolysis of coke is another application for syngas. Driven by EPA regulations for cleaner air, Integrated Gasification Combined-Cycle (IGCC) plants convert coal to syngas, which is then introduced into turbines to produce electricity. This solution increases energy conversion efficiency, provides more electricity, and reduces the generation of harmful chemicals, such as SOx and NOx compounds³.

Syngas is composed primarily of H_2 and CO. It may also contain CO₂, N₂, CH₄, C₂H₆, C₂H₄, or H₂S in the high ppm to percent level. Catalyst researchers, synthetic fuel producers, and IGCC plants require accurate analysis of syngas to maximize their productivity and generate a high quality syngas.

Building on proven microelectromechanical systems (MEMS) technology, the compact Micro GC Fusion is capable of providing rapid analysis of common syngas components.

EXPERIMENTAL

A syngas calibration gas standard (Air Liquide) was analyzed on a two module Micro GC Fusion:

- Module A: Rt[®]-Molsieve 5A temperature programmable column with a variable volume injector and TCD detector
- Module B: Rt[®]-Q-Bond temperature programmable column with a variable volume injector and TCD detector

Table 1 displays the compound concentrations for the syngas calibration gas standard.

Component	Mole %
H ₂	50.0
N ₂	2.02
CH ₄	3.01
СО	36.9
CO ₂	5.00
C ₂ H ₄	1.08
C ₂ H ₆	1.99

Table 1 Concentration information of the gas standard

A temperature ramp is implemented to remove CO_2 and heavier hydrocarbons from the Molsieve column. This prevents column performance degradation and late eluting peak carryover effect.

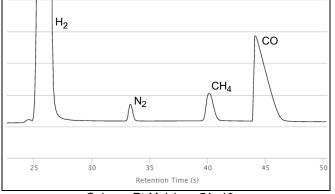
Ten consecutive runs were conducted to calculate the percent relative standard deviation (%RSD) for peak area and retention time.

RESULTS

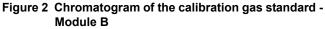
The components of interest in the syngas calibration gas were fully analyzed within 50 seconds using a two module configuration. Figure 1 and Figure 2 display the labeled chromatograms.

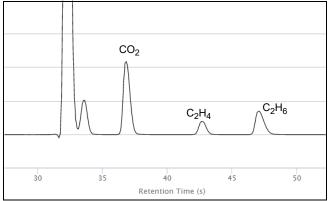
Micro GC Fusion demonstrated excellent retention time and area repeatability, producing %RSD values under 0.1% for retention time and under 0.8% for area count. The retention time and area %RSD values are illustrated in Table 2.

Figure 1 Chromatogram of the calibration gas standard - Module A



Column: Rt-Molsieve 5A, 10 m Column Temperature: 120°C →140°C; 1°C/s; Column Head Pressure: 35 psi





Column: Rt-Q-Bond, 12 m Column Temperature: 75°C, isothermal; Column Head Pressure: 25 psi

Table 2 Repeatability	/ data for calibration	gas standard
-----------------------	------------------------	--------------

Module	Compound	Retention Time (s)	Retention Time %RSD	Area %RSD
Α	H ₂	26.32	0.039	0.138
А	N ₂	33.38	0.052	0.260
Α	CH ₄	40.18	0.046	0.712
Α	СО	44.24	0.029	0.130
В	CO ₂	36.86	0.036	0.094
В	C ₂ H ₄	42.72	0.039	0.094
В	C ₂ H ₆	47.10	0.049	0.115

CONCLUSION

An analysis time of less than 50 seconds and excellent repeatability make Micro GC Fusion the ideal instrument to measure syngas components. These fast and accurate measurements enable researchers and industry users to optimize their processes to efficiently generate high quality syngas.

REFERENCES

- 1 The World Bank. Zero Routine Flaring. http:// www.worldbank.org/en/programs/zero-routine-flaring-by-2030 (accessed April 7, 2016)
- 2 Tonkovich, A.L.; Jarosch K.; et al; Microchannel Gas-to-Liquids for Monetizing Associated and Stranded Gas Reserves. 2011. http://www.velocys.com/press/wp/ wp110206_microchannel_GTL_White_Paper_060211[1]. pdf (accessed November 14, 2011)
- 3 Meeting Indiana's Growing Energy Needs: The Edwardsport Project. https://www.duke-energy.com/pdfs/ Edwardsport_Fact_Sheet.pdf (accessed April 7, 2016)



www.inficon.com reachus@inficon.com

Due to our continuing program of product improvements, specifications are subject to change without notice. All trademarks are the property of their respective owners.