

Cool Drawer Dual Sensor

The Cool Drawer[™] Dual Sensor is designed for use in critical processes where it is desirable to have a second crystal in the vacuum chamber. Water cooled, cast stainless steel sensor body, two Cool Drawer crystal holders and a pneumatically actuated shutter provide for a rugged sensor head with the extra reliability of a backup crystal. A cleaner, more reliable vacuum system installation is possible as there are no coaxial cables inside the chamber.

Sensor Configurations

Two sensor configurations are offered: The standard version and the right angle version. The standard version is designed for installation from the side or bottom of the chamber and the cooling tubes and the crystal face are parallel. The right angle version is designed for installation through the top of the vacuum system and the water cooling tubes are perpendicular to the crystal face. In either configuration, sensor head length can range from 10 - 66 cm (4 - 26 in.).

Feedthroughs

INFICON offers two choices for feedthrough types: a 1 in. bolt feedthrough or a CF40 feedthrough.

Feedthrough Connections

Cool Drawer Dual Sensors must be ordered in combination with a feedthrough. The sensor/feedthrough connection can be either welded or made with compression fittings.

Compression fittings allow for easy adjustability without the need for brazing or welding. Sensor head length is adjustable from 10 - 66 cm (4 - 26 in.). When selected with the welded CF40, the sensor is designed for high temperature processes where reliability is critical. Constructed of stainless steel and ceramic materials, it is suitable for applications requiring high temperature bake out (see specifications).

The Cool Drawer Dual Sensor with the CF40 flange is pre-installed in a special two piece 7 cm ($2\frac{3}{4}$ in.) ConFlat® feedthrough. This allows the sensor head to be rotated independently of the flange and circumvents the dimensional limitations of the CF40 flange. Sensor/feedthrough length can be specified between 10-66 cm (4-26 in.).

ADVANTAGES

- Dual crystals
- Cool Drawer crystal holder
- No internal cables
- Crystal shutter
- Available with:
 - CF40 feedthrough
 - 2.54 cm (1 in.) bolt feedthrough
- Bakeable if ordered with welded CF40 flange
- Adjustable length if ordered with compression fittings
- Sensor / feedthrough combinations available welded to customer specified lengths



ORDERING INFORMATION

Cool Drawer Dual Sensor (with conductor tubes)

Length of sensor (see note 3)

Length: 10 – 66 cm (4 – 26 in.)

Feedthrough (see notes 2 and 4)

Feedthrough connection (See Note 4)

Welded sensor length.....(Use only when feedthrough connection is 7)

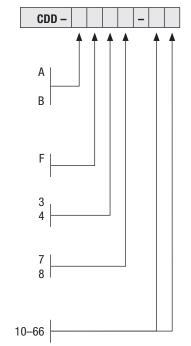
(see note 1)

Not required when feedthrough connection option is 8. Weld length in centimeters, 10 - 66 cm (4 - 26 in.).

*** Other lengths may be available: contact factory. Other lengths will be considered a special order and will be subject to additional cost and lead time.

The following combinations are not available: CDD-AF48, CDD-BF48 Examples of non-valid part numbers include all options with compression

fittings and a welded sensor length; for example, CDD-AF48-20, etc.



NOTE 1:

Orders for a WELDED sensor/ feedthrough combination are measured from center of the crystal to the vacuum side (sealing surface) of the feedthrough. Once a welded sensor order is confirmed, it can not be cancelled.

NOTE 2:

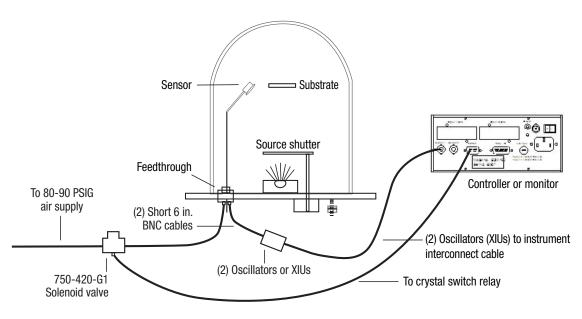
Feedthrough configuration varies depending on options selected (Type of feedthrough and connection). Example: CDD-AF47 and -BF47 use a two-piece hybrid feedthrough design due to dimensional limits of a standard CF40.

NOTE 3:

For sensors ordered without a weld connection (option "8"), tubes are made to a length of approximately 76.2 cm (30 in.) for standard Cool Drawer Sensors and approximately 66 cm (26 in.) for Right Angle Cool Drawer sensors.

NOTE 4:

Cool Drawer Sensors are not available without a feedthrough and must be either welded or connected with Ultra-Torr fittings.



NOTE: (2) indicates that two XIU or oscillator packages are required for a typical dual sensor installation.

SPECIFICATIONS

CDD Series Cool Drawer Dual Sensor specifications

Finish Stainless steel, gold plated Cool Drawer

Cooling water 0.2 GPM using 1/8 in. O.D. tube, 30°C max. (Do not allow to freeze)

Crystal Industry standard 0.550 in. diameter

Air supply 55 to 60 PSI regulated

Electrical connection Two standard female BNCs on atmosphere side

1 in. bolt and compression fitting sealed terminations

Materials 304 stainless steel, Teflon®, ceramic, beryllium nickel, VITON®

Temperature Operational environment to 300°C with water cooling or 165°C without

Mounting 1.015 in. ± 0.010 in. diameter aperture

CF40 welded terminations

Materials 304 stainless steel, ceramic, beryllium nickel

Temperature Operational environment to 450°C with water cooling or 200°C without

Mounting Mates with 2¾ in. ConFlat® type flanges

SPARE PARTS LIST

P/N		Description
	147401	Shutter
*	147206-2	Bellows with 35 in. tube
	147207	Bellows and cover assembly (includes all parts marked with *)
	147402	Link
*	147403	Actuator
*	147406	Bellows support
*	147407	Bellows cover
*	147408	Threaded shaft
	147411	Spacer
*	147424	Bellows tube

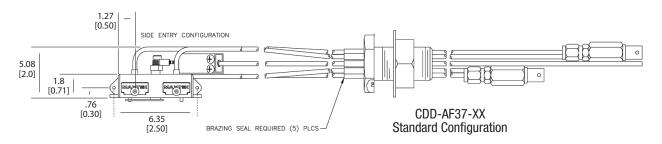
* 084-026	Hex nut
* 084-064	Lockwasher
* 084-205	#4-40 x 3/16 in. Philips screw
800128	#4 Lockwasher
800371	Shoulder screw
800372	Washer
* 800416	6-32 x 3/16 in. set screw
* 803313	Spring
123223-2	Conduit brazed assembly – short pin
803102	O-Ring for 5 port adjustable feedthrough
803261	Washer for 5 port adjustable feedthrough

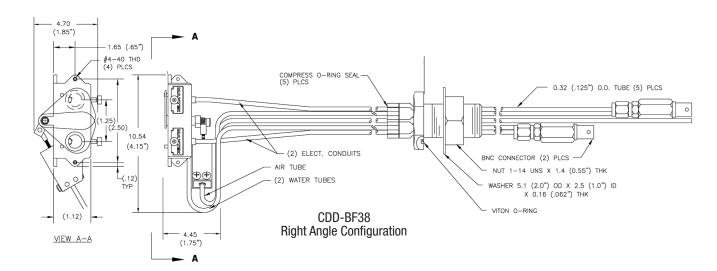
NOTE: Items marked with * are included in 147207

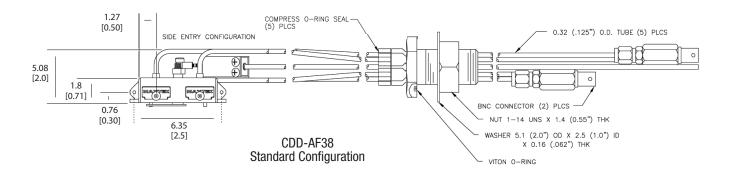
DIMENSIONS

CDD-AF37-XX, CDD-AF38 and CDD-BF38 Cool Drawer Dual Sensor / feedthrough combinations

NOTE: Measurements in cm [in.]





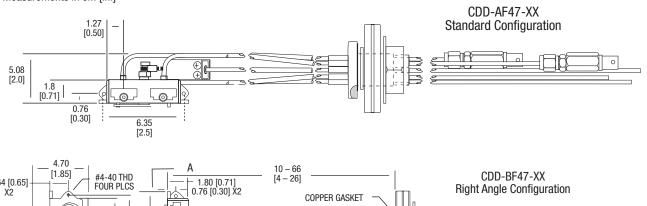


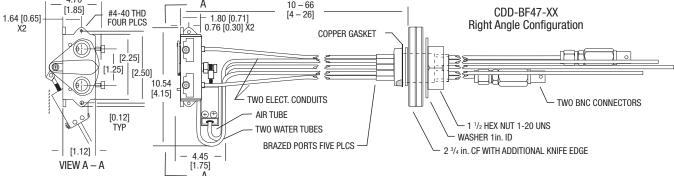
DIMENSIONS

CDD-AF47-XX and CDD-BF47-XX

Cool Drawer Dual Sensor / feedthrough combinations

NOTE: Measurements in cm [in.]

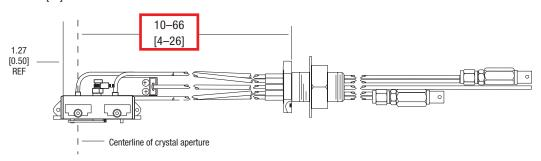




DIMENSIONS

Sensor length specification for CDD-AF37-XX sensor / feedthrough combination

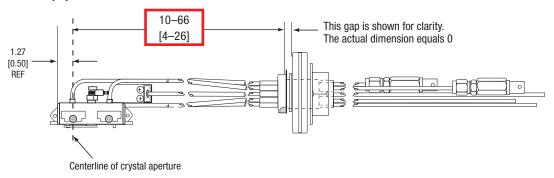
NOTE: Measurements in cm [in.]



DIMENSIONS

Sensor length specification for CDD-AF47-XX sensor / feedthrough combination

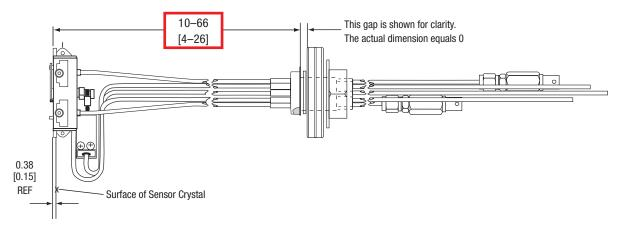
NOTE: Measurements in cm [in.]



DIMENSIONS

Sensor length specification for CDD-BF47-XX sensor / feedthrough combination

NOTE: Measurements in cm [in.]



DIMENSIONS

Sensor length specification for CDD-BF37-XX sensor / feedthrough combination

NOTE: Measurements in cm [in.]

